

REPORT SERIES
INDIA SECTOR
REVIEW

SAFE WATER ENTERPRISES FOR RELIABLE AND AFFORDABLE DRINKING WATER ACCESS

JUNE 2023



FUNDING PARTNERS





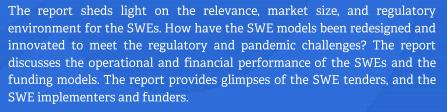


ABOUT THE REPORT



India's water supply landscape has changed since the last <u>India Sector Review</u>: Small Water Enterprises to mitigate the drinking water challenge, published in 2018. India is addressing universal safe water access to each home in rural and urban with piped water in a mission mode through the Jal Jeevan Mission of the Ministry of Jal Shakti by 2024 and AMRUT 2.0 of the Ministry of Housing and Urban Affairs by 2026 at an outlay of \$90 Billion. Despite these tremendous government efforts, ~150 million people, mainly those residing in low-income urban communities and water quality-affected rural habitations, will lack access to treated piped water.

This report titled "India Sector Review 2023: Safe Water Enterprises for Reliable and Affordable Drinking Water Access", is the fourth in the series since its first publication in 2014. It reassesses the need for Safe Water Enterprises, popularly called Water ATMs (decentralized water treatment plants that provide affordable, safe water access) in the current scenario in India, where the government provides piped water access to each home. SWEs have helped de-risk the cities against climate change and reduced plastic scourge. They remain the choicest safe water supply solution, especially in remote habitations, small clusters, and zones affected by rapid urbanization, where the government is unable to meet the speed of delivering water through piped supply. SWEs, for their low investment and quick to install features, remain a choice for safe water access at railway stations, marketplaces, tourist spots, schools and hospitals.



This report is meant for water sector stakeholders, including central and state governments, state-level water supply departments, local water authorities, financing institutions, SWE implementers, NGOs, and funding partners.

We sincerely thank USAID for their guidance and funding support, which enabled us to undertake this sector review and develop the SWE Alliance for sector convergence and scale up of SWEs. We are also grateful to the Pentair Foundation and the PepsiCo Foundation, our core partners for a decade, who have enabled pilots and replication of India's safe drinking water model and promoted initiatives for the SWE sector growth.



CONTENTS

LIST OF EXHIBITS	3
LIST OF ABBREVIATIONS	4
EXECUTIVE SUMMARY	5
PART 1. INDIA WATER LANDSCAPE	8
PART 2. SAFE WATER ENTERPRISES	16
ANNEXURES	28

LIST OF EXHIBITS

Exhibit 1. Water Programs in India	9
Exhibit 2. India's Annual Average per capita Water Availability	10
Exhibit 3. Total number of overexploited, critical and safe units in India	11
Exhibit 4. Depth to Water Level Map, May 2022	11
Exhibit 5. State-wise geogenic contamination of groundwater	12
Exhibit 6. Number of partly contaminated habitations in districts	12
Exhibit 7. Number of water-quality affected habitations	13
Exhibit 8. State-wise quality-affected habitations	13
Exhibit 9. Status of water quality samples tested using Field Test Kits	14
Exhibit 10. Declining trend in waterborne diseases in India (2019-2021)	14
Exhibit 11. Safe Water Enterprise presence in India	17
Exhibit 12. SWE Tenders issued by State Governments (2020-2023)	17
Exhibit 13. Assessment of SWE Market Potential in India	18
Exhibit 14. Market Potential of SWEs in India	19
Exhibit 15. Investment required to set up water ATMs	19
Exhibit 16. SWE Environment	20
Exhibit 17. India Water Policy & Regulatory Institutions	22
Exhibit 18. Summary of SWE Operating Models	24
Exhibit 19. CapEx required to set up an SWE	
Exhibit 20. Breakdown of OpEx	25
Exhibit 21. Typical financial performance of SWEs	26
Exhibit 22. Evaluation of funding mechanism based on needs and requisite preconditions	27
Exhibit 23. PESTEL Analysis of the SWE market	28
Exhibit 24. SWOT Analysis of Safe Water Enterprises	28
Exhibit 25. Summary of Tenders issued by various States in India (2020-2023)	30
Exhibit 26. List of SWE Practitioners in India	34

LIST OF ABBREVIATIONS

AMRUT Atal Mission for Rejuvenation and Urban Transformation

ATM Any Time Machine for Water

Billion Cubic Meters **BCM**

Bureau of Indian Standards BIS Build, Operate, Transfer BOT

CAGR Compounded Annual Growth Rate

Central Ground Water Board **CGWB**

COCO Company Owned, Community Operated

COO Company Owned and Operated **CWTP** Community Water Treatment Plant **FHTC** Functional Household Tap Connection

FTK Field Test Kit

GoI Government of India

HGJ Har Ghar Jal

JJM Jal Jeevan Mission

LPCD Liters Per Capita per Day

MoEF&CC Ministry of Environment, Forest & Climate Change

MoHUA Ministry of Housing & Urban Affairs

MoJS Ministry of Jal Shakti

NABL Nationally Accreditation Board for Testing and Calibration Laboratories

NITI National Institute for Transforming India

NIRDPR National Institute of Rural Development and Panchayati Raj **OECD** Organization for Economic Cooperation and Development

Parts Per Million PPM

PHED Public Health Engineering Department

TDS Total Dissolved Solids QR Code Quick Response Code

RMS Remote Monitoring System

RO Reverse Osmosis

SLA Service Level Agreement

SDG Sustainable Development Goal

SWE Safe Water Enterprise Safe Water Network India **SWNI**

UF Ultrafiltration

VGF Viability Gap Funding **WVM** Water Vending Machine

EXECUTIVE SUMMARY

India water landscape: India has been addressing the water needs of the citizens with tap water at each home since 2019. The Jal Jeevan Mission of the Ministry of Jal Shakti has provided more than 90 million new tap connections to rural households versus a plan of 162 million. ~63¹ percent of the rural population has a functional tap water connection to their home. The Jal Jeevan Mission plans to cover all rural households with tap water before the sunset of the mission in March 2024. The AMRUT 2.0 Mission of the Ministry of Housing and Urban Affairs has planned to reach ~27 million² new tap connections to all urban homes in urban cities and towns by 2026. Despite these tremendous efforts, it is estimated that nearly 150 million people (95 million in Rural and 61 million in Urban) in India will still lack access to treated piped water.3

The water quality challenge exists and needs improvement: India faces a water quality challenge. Almost 70% of the water sources, ground or surface, are contaminated. According to a NIRDPR4 report, 37.7 million people in India are affected by waterborne diseases annually: 1.5 million children are estimated to die of diarrhea alone, and 73 million working days are lost due to waterborne diseases each year⁵. The resulting economic burden is estimated at \$600 million per year. However, with access to safe water, the disease incidence is reducing. Cholera, acute diarrheal, typhoid, and viral hepatitis have caused 10,738 deaths over the last five years since 2017.6

Safe Water Enterprises or Water ATMs are proven solutions for affordable, safe drinking water access. SWEs are low in investment and quick to install. They generate livelihoods and also help in the reduction of the plastic scourge⁷ caused due to single-use plastic water bottles. Water ATMs in India are complementary solutions to the piped water supply and have enabling environments in both rural and urban regions. SWEs have been installed by all the States in India, and there are over 65,000 SWEs. There are about 30 national-level SWE implementers.8 There is a growing trend of SWEs in the country, and they have migrated from urban to rural and are now at railways, marketplaces, hospitals, and schools. For example, Haryana became India's first state to develop an urban Water ATM policy⁹ that directs all the urban local bodies to set up Water ATMs at every 400-meter distance. Similarly, the IRCTC recently awarded licenses for installing 2,500 water vending machines at major Indian Railways stations, of which 832 have been commissioned (operational).¹⁰

Safe Water Enterprises are a resilient solution for de-risking the cities to climate change and pandemics. The impact of climate change, long and hot summers, droughts, cyclones, and floods; during the COVID-1911 pandemic, the SWEs provided reliable, safe drinking water access, making the water-stressed cities and villages resilient.

¹ Jal Jeevan Mission (JJM) Dashboard, May 31, 2023

² AMRUT 2.0 Operational Guidelines, October 2021

³ Safe Water Network Analysis, June 2023

⁴ National Institute of Rural Development and Panchayati Raj (NIRDPR) Report, 2019

⁵ WaterAid Background Paper: <u>Drinking water quality in rural India: Issues and approaches</u>

⁶ IndiaSpend, based on Lok Sabha data, 2018. Retrieved from Firstpost. article

⁷ Hindustan Times news article, retrieved on May 15, 2023

⁸ India Sector Review 2018; Small Water Enterprises to Mitigate the Drinking Water Challenge

 $^{{\}tt 9.https://www.business-standard.com/article/pti-stories/hry-govt-comes-up-with-water-atm-policy-for-urban-areas-{\tt 118040900928_1.html}}$

¹⁰ Water vending machines installed at 250 railway stations | India News. The Indian Express

¹¹ Dehradun installs Water ATMs during Covid

The market potential and investment needed for SWEs. The global SWE or water ATM market is expected to grow at a CAGR of 4.72% during 2017-2025. In India, the SWEs can address the safe drinking water needs of 150 Million people beyond safe water access. We estimate the SWE market potential of SWEs as 60,000 with an investment of \$1.05 B to provide safe water access to the communities living in rural and peri-urban areas. There is an additional market for SWEs in schools, hospitals, needs, and other high-footfall areas where at the drop of a coin, the consumer can collect safe water in their container.

A non-exhaustive list of SWEs tenders in the urban and rural show that since 2019, ~64 tenders have been released for urban cities and towns and 21 in the rural space by the government. Delhi city alone plans to install~1000 SWEs¹³ to solve the drinking water crisis in slums clusters. The government usually funds the SWEs under various operation models like build own and operate for a fixed period or build own operate and transfer. SWEs are also supported by the public sector, 2% CSR funds of the corporates, impact funders, and philanthropists.

New regulation for SWEs. A new Code of Practice for Community Water Treatment Plants, SWEs, or Water ATMs is on the anvil. This code prescribes mandatory automation of all SWEs concerning water dispensing and the display of critical water quality parameters. Safe Water Network, an expert committee member of the Bureau of Indian Standards, represented the Safe Water Enterprise Alliance in formulating these Standards.

Financial viability is still a challenge for the SWE sector. The biggest challenge faced by the sector is balancing the paradigm of affordability-sustainability- and profitability for full cost recovery. The local government determines the water pricing to ensure affordability, coupled with low consumer participation and underutilization of the SWE capacity; the SWEs can generate local operating costs and a certain percentage of capital maintenance cost. This leads to their sub-optimal performance and sometimes mortality. The government recognizes this fact, and certain States are giving viability gap funding (VGF) or electricity subsidies. SWEs are also provided with VGF through various other models; for example, Results-Based Funding.

Next Steps – Future of Safe Water Enterprises. The Indian Government is investing heavily in the piped water supply to each urban and rural home, changing the landscape for the Water ATM industry. The piped water supplied from the water treatment plant by the municipality or rural water supply department is treated and safe. However, as the water travels miles in the pipes to reach home, there are cross-contamination risks due to intermittent water supply. Hence, there is a need for point-of-use filters at the household level or other community water treatment solutions. Innovative solutions like Automatic Chlorination and Online Monitoring Systems would ensure water safety in the community Overhead tanks at low cost.

¹² Veracious Statistics Research, December 2018.

¹³ TimesMirrorNOW newsarticle: Delhi Jal Board to install 1000 water ATMs in various parts of Delhi by August

Scaling Safe Water Enterprises in India and Beyond

The model documents for the SWEs are endorsed by the Ministry of Housing and Urban Affairs and promote the scale-up of SWEs. These documents can be accessed on the SWE Alliance website and

- Tender/RFP Design, Construction, Installation, Operation & Maintenance of Water ATMs with Viability Gap Funding
- Model SLA for Operation & Maintenance of Water ATMs & Terms of Reference
- Water ATM Audit
- **Draft Standard (Specifications) for CWTP**
- **Draft Code of Practice for CWTP**

The iSWEET - digital Safe Water Enterprise Entrepreneur Toolkit has 10 Modules and 30 tools for training and capacity building in setting up SWEs, their operation and maintenance, gender inclusion, and monitoring.





PART 1. INDIA WATER LANDSCAPE

India has 1.4 Billion people, 18 percent of the world's population but only 4 percent of global water resources. The annual per capita availability of water in India has declined to 1,486 cubic meters in 2021 which is above the international threshold of 1000m3 per person for water scarcity. Current challenges include extreme water stress, contaminated surface and ground water, depleting groundwater levels, and climate change effects like droughts, floods, and rising sea levels.

1.1 India is addressing its water needs

About 2 billion people globally lack access to safely managed drinking water services.14 India has committed more than 240 billion dollars to the water sector through government resources in partnership with private innovators, start-ups, and water-user associations. India has undertaken ambitious programs like Jal Jeevan Mission by the Ministry of Jal Shakti to provide piped water access through functional household tap connections in rural India at an outlay of \$50 billion and

Atal Mission for Rejuvenation and Urban

Transformation (AMRUT 2.0) Mission to provide tap connection to urban India at an outlay of \$40 Billion. By 2035, the percentage of the population in India at midyear residing in urban areas will be 43.2%15, mainly due to unprecedented migration of the rural population to cities.

Namami Gange is an Integrated Conservation Mission set up to accomplish the twin objectives of abatement of pollution, conservation, and rejuvenation of the Ganges.¹⁶ The **Interlinking of River Program** commits

2019 -2024 Supply of 55 liters of water per person per day to every rural nousehold through Functional Household Tap Connections (FHTC) at an outlay of \$50B 2021-2025

Exhibit 1. Water Programs in India

\$10 billion to transfer water from the surplus basins to deficit basins/areas.17 Mega dams create large-scale freshwater reservoirs for water sufficiency for agriculture, rural, and urban settlements, and Jal Shakti Abhiyan for water body rejuvenation and groundwater recharge. The Government has an enhanced focus on the water sector, with increasing fund allocations. Mission Life Lifestyle for the environment is a public partnership to reduce, reuse and recycle water. The Government of India has moved up the SDG ladder from water availability and access

"We have committed investments of more than 240 billion dollars in the water sector through government resources, in partnership with private innovators, start-ups, and water-user associations. India is implementing two flagship missions to ensure universal access to sanitation and drinking water."

~ Gajendra Singh Shekhawat, Union Minister, Ministry of Jal Shakti, at the UN Water Conference 2023.

to water quality to achieving UN SDG Goal 6.1.

¹⁴ The World Bank: Water Overview, October 2022

¹⁵ UN United Nations-Habitat's World Cities Report 2022

¹⁶ National Mission for Clean Ganga – Namami Ganga Programme

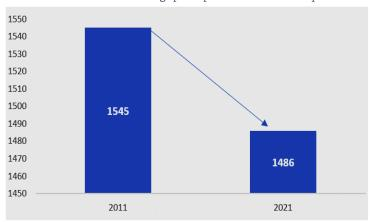
¹⁷ Jal Shakti Ministry: Department of Water Resources, River Development and Ganga Rejuvenation; retrieved from PIB, February 2023

1.2 Present Water Situation

1.2.1 Water Availability

The utilizable water potential of India is estimated to be 1123 billion cubic meters (BCM), comprising 690 BCM of surface water and 433 BCM of replenishable groundwater. Over the last decade, the average annual per capita water availability has reduced by 59 cubic meters.

Exhibit 2. India's Annual Average per capita Water Availability



The average annual per capita water availability in India has reduced by 59 cubic meters in the last decade.

India is the largest extractor of groundwater due to its unique geography, with the average groundwater extraction for the country to be about 60.08%, as per the CGWB Report, 2022. 19 Over the last 50 years, borewells have grown from 1 million to 20 million. 20

With more than 18% of overexploited and critical units, India is expected to be the most severely affected, while the global urban population facing water scarcity is projected to increase from 933 million in 2016 to 1.7-2.4 billion people in 2050.²¹

According to the CGWB report, the total annual groundwater extraction is 239.16 bcm (as of 2022), and the yearly total groundwater recharge is 437.60 billion cubic meters (bcm). Out of the total of 7089 assessment units, 1006 were categorized as over-exploited; 270 were critical; 1,057 were semicritical; 4,427 were safe, and 97 were saline. The numbers of 'over-exploited' and 'critical' units have marginally declined. This can be attributed to water conservation programs promoting natural and artificial recharge and decreased groundwater extraction. Overall the groundwater recharge has marginally increased from 432 BCM in 2017 to more than 437 BCM in 2020.

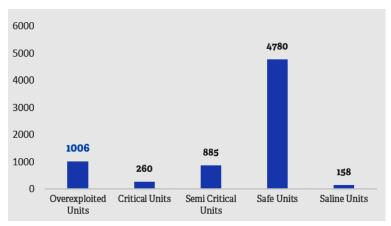
¹⁸ National Commission on Integrated Water Resources Development (NCIWRD) report

¹⁹ National Compilation of Dynamic Ground Water Resources of India, Central Ground Water Board, October 2022

²⁰ World Bank Group Report, 2021

²¹ United Nations World Water Development Report 2023: partnerships and cooperation for water. Retrieved from Outlook India, March 2023

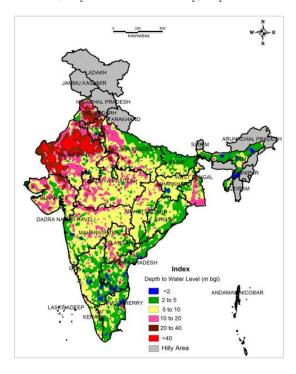
Exhibit 3. Total number of overexploited, critical and safe units in India



India is the largest extractor of groundwater 60.08%, with 1006 overexploited and 260 critical units (n=7089)

SOURCE: The Dynamic Ground Water Resource Assessment Report 2022

Exhibit 4. Depth to Water Level Map, May 2022



1.2.2 Water Quality

India faces a water quality challenge, as 70% of its water sources are contaminated.²² The surface water is contaminated with microbial and chemical pollutants from untreated sewage disposal and industrial effluents. The groundwater is contaminated with geogenic contaminants, mainly nitrates, salinity, fluoride, chloride, arsenic, iron, etc.

²² Niti Aayog's Composite Water Management Index Report, June 2018

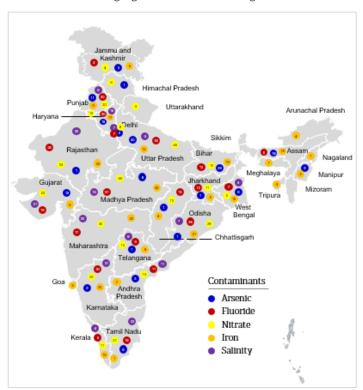


Exhibit 5. State-wise geogenic contamination of groundwater

As reported by Central Ground Water Board (CGWB) report²³, the number of partly-affected districts contaminated with arsenic, fluoride, iron, nitrate, and salinity is 1679 (Exhibit 6).

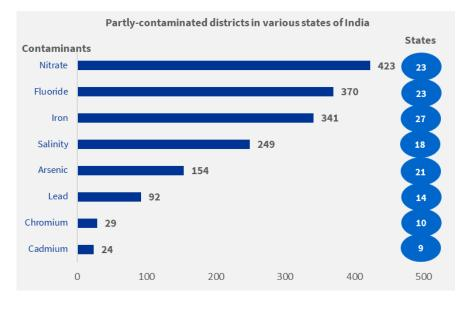


Exhibit 6. Number of partly contaminated habitations in districts

The water sources are typically contaminated by arsenic, fluoride, iron, nitrate, and salinity, with iron being the most common.

²³ Central Ground Water Board Report, 2019

As the Ministry of Jal Shakti reported, out of 16.97 lakh rural habitations in the country, the number of water quality contaminated habitations was 19,149²⁴ in June 2023 (Exhibit 7).

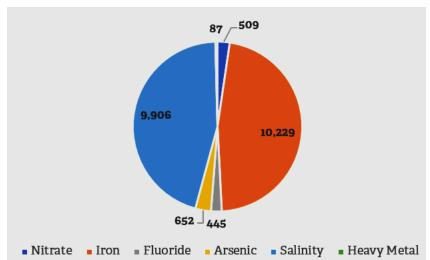
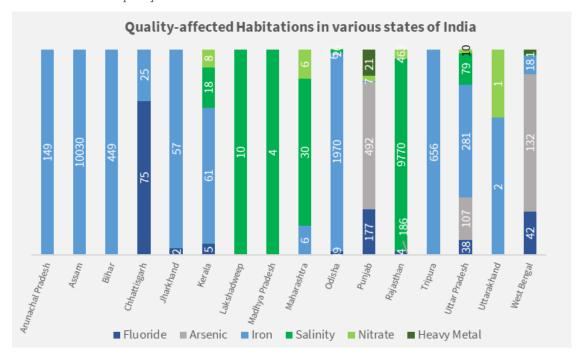


Exhibit 7. Number of water-quality affected habitations

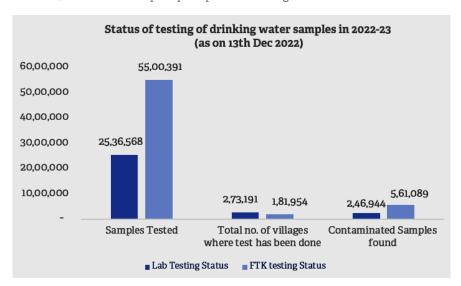




Under the Jal Shakti Ministry's 'Jal Jeevan Mission', priority has been given to water for drinking and cooking needs through Safe Water Enterprises or CWTPs until potable water through the tap is provided. Water Quality testing has been mandated for the villages under JJM using Field Test Kits (FTKs) and NABL-accredited laboratories. The status of tests conducted in laboratories and those conducted using FTKs are as under:

²⁴ Jal Jeevan Mission Report, June 2023

Exhibit 9. Status of water quality samples tested using Field Test Kits



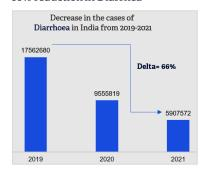
More than 10% of the samples tested through FTKs were found to be contaminated under the JJM

1.2.3 Waterborne disease burden

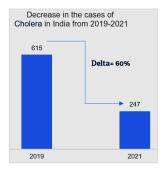
80% of global diseases are waterborne.²⁵ In India, 37.7 million people are affected by waterborne diseases annually.²⁶ Cholera, acute diarrheal, typhoid, and viral hepatitis have caused 10,738 deaths over the last five years since 2017. Of these, acute diarrheal diseases have caused the maximum number of deaths, followed by viral hepatitis, typhoid, and cholera.

Exhibit 10. Declining trend in waterborne diseases in India (2019-2021)

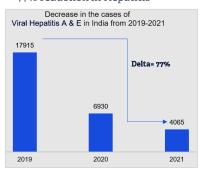
66% reduction in Diarrhea







77% reduction in Hepatitis



²⁵ ASSOCHAM, November 2022

²⁶ National Institute of Rural Development and Panchayati Raj (NIRDPR) Report, 2019



PART 2. SAFE WATER ENTERPRISES

Despite India's ambitious piped water supply programs, reaching piped water access to each rural habitation and the urban home in cities and towns is difficult. Remote rural habitations face the challenge of high investment in infrastructure development for piped water access, and it is difficult to match the speed of providing utilities in the cities facing uncontrolled and rapid expansion due to urbanization and migration.

The Har Ghar Jal: Jal Jeevan Mission of the Government of India was launched in 2019 to provide safe and adequate drinking water through individual functional household tap connections (FHTCs) by March 2024 in rural India. At the time of initiation on August 15th, out of 194 million households, 16.64% of households already had tap water connections. As of June 2023, the FHTCs reached ~63%²⁷ and are expected to reach 90%²⁸ by March 2024.

The Government's flagship program, Atal Mission for Rejuvenation and Urban Transformation (AMRUT) 2.0 (phase two), was launched in October 2021 for five years and is subsumed with phase 1 (AMRUT) of June 2015 till March 2023. Out of 106 urban households, 79 million had already been provided with tap water connections (from phase 1 of AMRUT). Therefore, the AMRUT 2.0 Mission is focused on providing household tap connections to new 2.68 crores (or 27 million) urban households. Considering urban migration and any slippages with annual average population growth, the Mission is expected to cover 68 million tap water connections²⁹ by March 2026.

2.1 Safe Water Enterprises – An Affordable Solution

Decentralized Safe Water Enterprises (SWEs) or Water ATMs hold promise for addressing the gaps in coverage, as identified above, and are proven cost-effective solutions that are quick to install. These ATMs provide 24x7 affordable, reliable, safe drinking water access to remote habitations, people living in slums, and on-the-go consumer at railway stations, market place,

While India may continue to experience low access to safe water in both urban and rural areas, SWEs come across as a complementary solution to piped water supply or beyond the Mission's

Besides improving safe water access and public health by reducing waterborne diseases, they have an added advantage of generating livelihoods and preventing single-use plastic water bottles that are detrimental to the environment. India's bottled water market had a compound annual growth rate (CAGR) of 6.9 percent between 2015 and 202030, and it is expected to grow at a CAGR of 5.18% between 2023-2027.31 The Government of India has taken steps to mitigate pollution caused by littered Single Use Plastics. An SWE consumer collects water in a bottle or a can in their own container.

SWEs directly contribute to the United Nations Sustainable Development Goals: SDG 6.1: Safe Drinking Water for All; Goal 5: Gender Equality; Goal 11: Sustainable Cities and Communities; and Goal 13: Climate Action.

²⁷ JJM Dashboard, June 1, 2023

²⁸ Business Standard news article, February 21, 2023

²⁹ Safe Water Network estimates, based on current Mission status

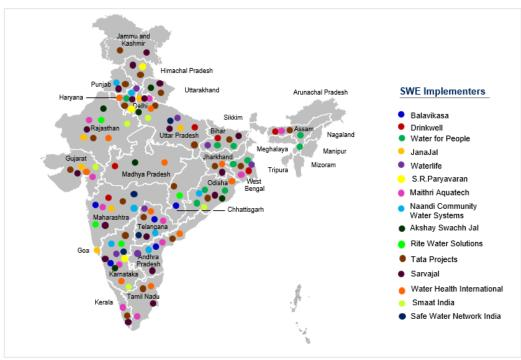
³⁰ Bottled water: CAGR by country worldwide 2020 | Statista Market Forecast

³¹ Bottled Water - India | Statista Market Forecast

2.2 Safe Water Enterprises: Prevalence and Potential in India

The SWEs are prevalent in India across the country in rural areas, cities, towns, and railways. There are ~65,000 SWEs in India. SWEs continue to increase and are a chosen safe water delivery solution at schools, hospitals, marketplaces, and tourist sites.



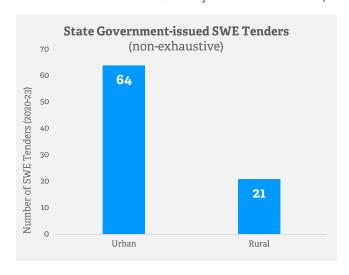


SWE footprint in India, as set up by the SWE implementers, is over 65,000.

Since 2019, 20 states have issued 85 tenders for SWEs, through which 323 SWEs have been set up in rural and 494 in urban.32 [Refer to the Annexure 3]

The total number of water ATMs set up in different states of India between 2019-2022 is more than 15,000.33

Exhibit 12. SWE Tenders issued by State Governments (2020-2023)



³² SWN analysis

³³ SWN research

2.3 SWE Market Potential and Investment Required

Globally, the decentralized (SWE) water market is expected to grow at a CAGR of 4.72% during the forecast period, 2017-2025.34

The 2018 India Sector Review estimated the total investment of USD 6 billion-plus operating subsidy required to provide safe water to all communities beyond the pipe, with market potential for ~220,000 SWEs to serve ~369 million people.35 Since then, the Government's flagship programs, the Jal Jeevan Mission of 2019 for piped water with a tap at each home in rural and a similar program AMRUT 2.0 of 2021, for urban, has reduced the SWE market. With the government's mission strides in piped water access, we estimate that there would still be ~19.4 million households (10%), or 95 million people, living beyond the pipe in rural India. The AMRUT 2.0 mission, upon completion due to slippages and urban migration with an annual population growth rate of 2.15%,36 would still leave behind ~10.8 million households (40%) or 61 million people to be provided with safe water access. It is forecasted that India will have a population of 1.47 Billion³⁷ in 2026. We, therefore, estimate the addressable market potential for **60,000 SWEs** that could provide affordable access to safe water to ~150 million people, requiring an investment of USD 1.05 billion (see Exhibit 12).

Exhibit 13. Assessment of SWE Market Potential in India

Categories	Total Households (M)	Beyond the Pipe Population (M)	Potential of SWEs or Water ATMs	Assumptions
Urban	106	61	10,000	 Beyond the AMRUT 2.0 Mission in 2026, we estimate there would still be ~61 M people residing in 10.8 Million households beyond piped water access due to slippages and urban migration at a 2.15% annual growth rate. Average household size: 4.7 (Census 2011)²⁸ People served by one urban water ATM = 5,000
Rural	194	95	50,000	 Upon the completion of the Jal Jeevan Mission in March 2023, the government estimates that there would be ~10% of households beyond piped water access Average household size: 4.9 (JJM)³⁹ People served at one rural water ATM = 1,800
Total	300	150	60,000	
Railways		7349 ⁴⁰	29,400	Average number of water ATMs required at each station = 4

³⁴ Veracious Statistics Research

³⁵ October 2018. "India Sector Review: Small Water Enterprises to mitigate the Drinking Water Challenge"

³⁶ Macrotrends, 2023

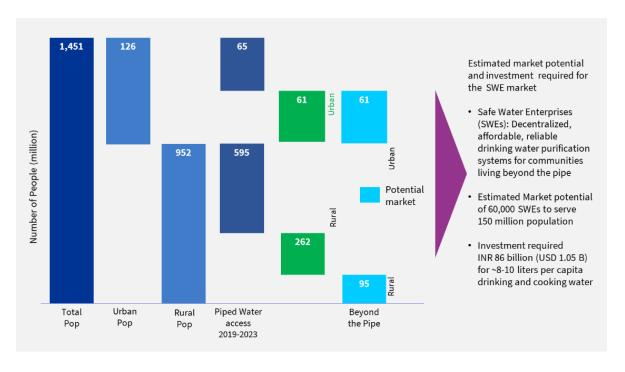
³⁷ Statista, 2023

³⁸ Retrieved from Census 2011

³⁹ Retrieved from <u>Jal Jeevan Mission dashboard</u> of Ministry of Jal Shakti

⁴⁰ Retrieved from <u>UNAcademy</u>, 2023 on May 31, 2023

Exhibit 14. Market Potential of SWEs in India



About 150 million people, or ~30 million households, is the potential market size for SWEs.

The investment required is determined by the following method.

Exhibit 15. Investment required to set up water ATMs

Particulars	Amount (USD)	Assumptions
Investment required	1.05 B	For 60,000 SWEs/water ATMs, assuming the CapEx at ~INR 14 Lakhs, we estimate an investment of INR 86B or \$1.05B

Exhibit 16. SWE Environment⁴¹

					I	ndia - Key	Informa	tion Areas								
-	tion 2021 1 B ¹	Population wi safe wate 829 (58.8	er2022 ⁴ M	Water Quality	Water tariff*	Water Avai	lability-7	Renewable water resources	Water Borne Disease burden ¹⁰ 2021	Mortality	Life Expectancy- 12	Literacy Rate-13	Electricity 99% ac		Country rank as per JMP / SDG 2020 ⁻¹⁶	
Urban²	Rural ²	Urban	Rural-5	Contaminants	USD 0.22		Ground	1,427 m ³ per person per year	38 million people	41.9 per 1000	69.89 years	77.7%	Туре	Tariff ⁻¹⁵	121	168
498M (35.4%)	914M (64.6%)	234 M (47%)	595 M (62.45%)	Microbial, parasites, nitrate, arsenic, fluoride, iron, Salinity	per m³ (up to 5 m³)	690 BCM/ year (17.2%)	437.6 BCM/ year	Lower Falkenmark Index	annually	live births (Global - 37)	(Global - 72.6)	(Global- 87%)	Hydro, thermal & Nuclear	USD o.o8 perkWh		/180

SWE enabling environment

- India is addressing water needs of its population through Jal Jeevan Mission in rural and AMRUT2.0 in urban at an outlay of \$ 90B. More than \$2400 B have been invested in water conservation programs.
- SWEs are in the Central and State government policy for providing affordable safe drinking water access
 to the communities in rural and urban slums, at schools, hospitals, marketplaces, tourist spots and
 railway stations.
- SWEs are funded through public and private sector.
- The local government at the gram panchayat / urban local ward are the governing authorities.
- · The water quality to comply to BIS 10500 Standards
- · Benchmarking of performance of SWEs

Rusiness Sustainahility

- India ranks 63 out of 190 for the Ease of Doing Business Index18
- India ranks 68 out of 141 for the Global Competitiveness Index¹⁹
- Foreign direct investment (FDI) in India amounted to >USD 44 billion in 2022, which represented growth equal to 1.1 % of the country's GDP in Sep 2022. 20

Infrastructure / Partnerships

- The Ministry of Jal Shakti/ Department of Drinking Water & Sanitation provides technical and financial assistance to the States to provide safe and adequate drinking water to rural India with focus on service delivery.
- AMRUT-2.0: Mission to provide tap connection to all around 4700 cities and towns.
- The States and ULBs promote PPP in SWEs
- · Proficient SWE Implementers exist

Need / Challenge

- · 70% of water in India is contaminated. India ranks a low at 120 out of 122 countries in water quality.
- Waterborne diseases such as cholera, acute diarrhoeal diseases, typhoid, and viral hepatitis have caused 10,738 deaths over the last five years
- · Lack of decentralization of finances, roles, and responsibilities in WASH in States to sub-state levels
- Additional challenges include increasing source water constraints, lack of skilled manpower, affordable water pricing does not permit full cost recovery
- In the Global MPI 2021 ranking, India ranks 66 out of 109 other countries. The National MPI (Multidimensional Poverty Index) score of India is 0.118, In Urban areas, the MPI score is 0.08, and in rural, it is 0.155, as per Niti Aayog

India-SWE current market

- Safe Water Network is leading the National Safe Water Enterprise Alliance and is also an implementer.
- There is public and private funding for SWEs. They are funded through 2% CSR corporate funding
- To serve 150 million people beyond safe water, about 60 000 water ATMs are needed with an investment of about ~\$ 1.05 B.
- The program is export-ready globally

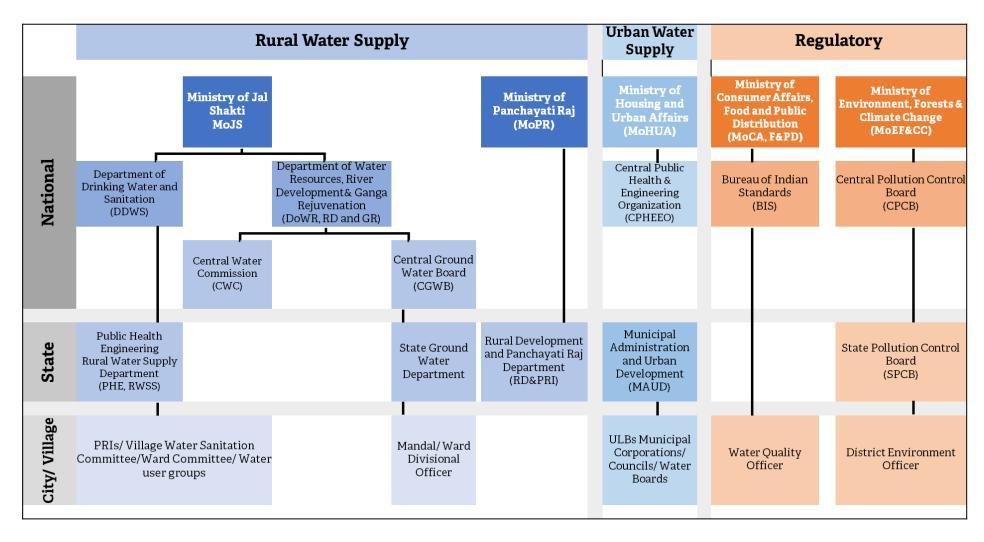
⁴¹ Refer Annexure 3 for references.

2.4 Regulatory Framework

The water sector is governed by a three-tier system in India. The National government at the center makes policies, the State Government's PHED/ RWSS departments are the nodal agency responsible for water availability, access, and quality, and the local government, as per the 73rd and 74th Amendment are responsible for design, planning, implementation, and management of the local water supply. The State government determines the regulation, water tariffs, and governance. There is a shift in policy from infrastructure creation to service delivery with a focus on the circular economy of water.

Exhibit 17 illustrates the regulatory authorities that govern the policy and water service delivery in rural and urban India.

Exhibit 17. India Water Policy & Regulatory Institutions



2.4.1 Scaling up SWEs with the national platform: SWE Alliance

Safe Water Network, in collaboration with USAID in 2017, founded and leads the national SWE Alliance in India to converge the fragmented SWE sector through policy, advisory, and digital knowledge platform that shares capacity-building tools and best practices and promotes networking. It has 47 members: SWE implementers, manufacturers, the private sector, academia, and civil society. The SWE Alliance has worked with the government to recommend policies to enable SWE to scale up. Some of these are mentioned below:

A. SWE Alliance engagement with MOEF&CC

In May 2019, the National Green Tribunal issued a directive regulating the use of Reverse Osmosis as a water purification method due to high reject water. This was followed by a draft notification from the Ministry of Environment, Forests and Climate Change (MoEF&CC), imposing severe restrictions on using RO water treatment systems that significantly impacted the SWE implementers and the communities they served. The restrictions of the draft notification were:

- i. The water use efficiency of RO systems should be 80% or higher, effectively prohibiting RO since such a high recovery is unachievable under the current state of the technology.
- ii. RO systems were forbidden to be used in places where the source water supply has Total Dissolved Solids (TDS) lower than 500 ppm. This condition becomes problematic because it neglects to consider scenarios where TDS is lower than 500 ppm. Still, other contaminants exceed the acceptable limit (e.g., fluoride, for which the acceptable limit is 1 ppm, or arsenic, for which the limit is 0.01 ppm).

In response to the notification, SWE Alliance drafted recommendations to the MoEF&CC, making a case for the critical role played by SWEs for affordable, safe water access to the poor. Based on our representation and submissions, the MoEF&CC issued a final notification that specified reasonable and practicable rules for manufacturing and using RO-based water treatment systems.

B. SWE engagement with the Bureau of Indian Standards (BIS)42 for Community Water Treatment Plants (CWTPs)

Safe Water Network India as a Member of the Technical Committees at BIS: Due to the events and issues described under Section A above, BIS was tasked with developing new standards for water purification systems. As a member of the FAD 30 Committee and the Expert Panel, we reviewed and updated the RO standard.

New Indian Standards for Community Water Treatment Plants (CWTPs)

There was no standard to regulate the manufacturing and performance of the SWEs or CWTPs though their presence has been since the last three decades. As the convener of the Panel for the "Code of Practice for Design, Installation, Operation & Maintenance of Community Drinking Water Treatment Plants" (CWTP) standard, SWNI led the drafting of this standard, with contributions from SWE Alliance partners.

2.5 Operating Models of SWEs

Various SWEs operating models have emerged in the last two decades. However, the most common ones fall broadly into three basic categories of economic models, which include public-private partnerships (PPPs), company-owned and operated (COO), and company-owned, community-operated (COCO). Each has benefits and risks to the various stakeholders

⁴² The Bureau of Indian Standards (BIS) is the National Standards Body of India under the Department of Consumer Affairs, Government of India.

and a range of funding and asset ownership structures. These are summarized in the exhibit below.

Exhibit 18. Summary of SWE Operating Models

Model Variables	i	PPP		coo	сосо			
		BOT/BOOT (Tariff/Annuity)	Management contracts		Concession (Cross – over b/w PPP & COCO)	SHGs	Entrepreneur	Community
CapEx & its funding	Water Source Land & Building Treatment technology	Concessionaire builds infrastructure based on tender specifications	The asset is handed over to the concessionaire by the Awarding authority	Private Entity responsible for funding, installation, operation, and maintenance of the system	Awarding authority plans, licenses, and awards work. Assume a statutory role to ensure the public interest Facilitated by NG philanthropic aid	Provided by the local body (Gram Panchayat/ ULB) Os, Funded thro	Provided by Entrepreneur eugh grants, and ot	Provided by the local body (Gram Panchayat/ ULB)
CapManEx (Capital Maintenance Expenditure)		Usually not part of the project cost. Follow a project approach rather than a service delivery approach	NA	Private operators usually provide for depreciation but do not set aside capital for CapManEx	NGOs collect fixe	d amounts as a	the project cost. Ho contribution towar nt of the equipmen	ds a reserve
Pricing	(Indicative Pricing)	Fixed tariff under tender (Rs. 2-3/ 20L)	Fixed management fee	Price fixed by the private Entity (Rs. 5-7/20L)	Fixed under the concessionaire agreement		cing fixed by the Nornal Control of the Norn	
Opex	Operator Salary, Electricity, Rent, Chemicals, Service	Operating Expenses are met out of revenues collected from the sale of water	Operating Expenses are met out of revenues collected from the sale of water	Paid out of Revenues collected from the sale of water	Operating Expensale of water	ses are met out o	of revenues collect	ed from the
Social Impact	Community Outreach Local capacity building Sale at kiosk Sustainability	Given low tender p CapEx-centric mod- focus on local skill- community engage usually higher slipp	el, with low or no building, or ment, and also has	Profit pressures can lead to unaffordable pricing and/or unreliable quality	High due to sites allocated by awarding authority are hospitals, courts, etc. for benefit of general public	Highest as the SHGs work effectively, especially in empowering women in the community	Entrepreneurs usually maximize gains through distribution at a higher price as compared to price at a kiosk	Community models lack the initiative to increase sales and, thereby, consumer participation.
Financial Viability	Ability to pay (Consumer) Willingness to pay (Consumer)	Higher ability to pay as prices are affordable (Contracts are awarded on an L1 basis)	NA	Tend to operate in communities with relatively higher ability to pay	Prices set by awarding authority ensure it's within the ability to pay for the consumer	Communities usually adopt the model with low income and hence the low ability to pay	High as Entrepreneurs are business- minded and the model is common in communities with relatively higher income	Communities usually adopt the model with low income and, therefore, low ability to pay
Asset Ownership		Concessionaire transfers to Awarding authority post project completion	Awarding Authority	Private Entity	Medium Ownership gets t frame/ fixed repa		Low e community after	Medium a fixed time

2.6 Capital and Operating Expenditure of SWEs

For SWEs to achieve financial sustainability, it is critical to cover the total life cycle costs - OpEx -costs of operations, CapManEx- preventative maintenance, capital maintenance, support costs direct or indirect, and the CapEx -Capital cost so that reliable and sustainable water service is provided throughout the life of SWE. These Capital cost to set up an SWE and the Operating costs are depicted in the exhibits below. It isn't easy to recover fully as the water price is kept affordable.

Exhibit 19. CapEx required to set up an SWE

Particulars	Amount (USD)	Amount INR	% of Total Cost
Land for housing SWE and Borewell for raw water source	2,500	200,000	14%
Building (renovation)	1,250	100,000	7%
Electricals /5 KL Water Tank/Pump/Piping etc.	625	50,000	4%
Sub-Total	4,375	350,000	24%
Water Treatment Plant (1000 LPH) incl. RMS; automatic dispensing; digital payment	9,375	750,000	53%
Civil works - SWE design and layout; dispensing points water supply	3,125	250,000	18%
IEC and consumer activation	900	72,000	5%
Sub-Total	13,400	1,072,000	76%
(1\$ = INR 80) Grand Total	17,775	1,422,000	100%

OpEx: Operating Expenditure is the recurrent (regular, ongoing) costs for operating water systems. The operating cost would include operators' salaries, electricity and other staff, consumables & chemicals, materials, continued training & monitoring, and consumer activation cost. These costs are further divided into:

- **Direct operating costs** are covered by the water sale revenue partially or fully. These include monthly operating expenses such as operator salaries, electricity and raw water bill, chemicals and consumables for local service, repair, and maintenance.
- 2) **Cluster management costs** are usually covered by grants/donor subsidies, including repairs & maintenance expenses of value spares and charges of the field service entity that undertakes the repair. Monitoring & evaluation costs include personnel salaries in head office and field,
 - travel costs to collate data on operations, and the financial situation of the SWEs in a cluster.

Exhibit 20. Breakdown of OpEx

Particulars	Amount (USD)	Amount INR)	% of Total Cost
Operator Salary (Minimum wages)	40-180	3,000-14,000	~19%
Electricity/Power Cost	40	3,200	15%
Chemicals & Consumables	15	1,200	3%
Other expenses	15	1,200	2%
Field Support cost	50-60	4000-5,000	~20%
Grand Total	175	14,000	59%

2.7 Understanding the Financial Performance of SWEs

Financial sustainability has been one of the biggest bottlenecks in scaling Safe Water Enterprises. Revenues from the water sold at the SWEs are priced affordably, usually at Rs. 5/20L, \$0.7/20L. These cover local monthly operating costs, including regular repairs and preventive maintenance. Exhibit 2.5 shows the typical revenue share for various expenditure heads in an optimized SWE operation.

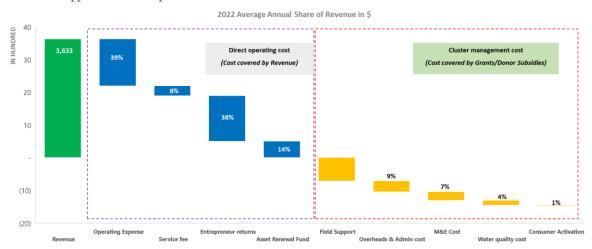


Exhibit 21. Typical financial performance of SWEs

Water sales revenues cover the local operating level, including operator's salaries, electricity, chemicals, consumables, and regular repair and maintenance; the cluster management costs associated with ensuring sustainability are not covered by revenues. SWEs need performance-linked result-based viability gap funding support, direct and indirect 20% for field support, 1% for consumer activation, 4% for water quality testing and 7% for Monitoring & Evaluation, and 9% for overhead and admin cost. The total VGF needed is approximately 41%.

2.8 Evaluation of Viability Gap Funding Mechanisms

SWEs need and have been provided Viability Gap Funding for reliable delivery of affordable, safe water in cash or kind by the government, philanthropists, impact funders, and result-based organizations. The exhibit below evaluates funding options based on the needs and preconditions. The highest net score (6) is the most favorable funding mechanism (Result-based funding & forgivable loans), whereas equity funding is the least good, which is scored at (0). Equity funders would opt for organizations/implementors that do not need CapEx funding, look for positive cash flow and growth with flexible funding options, and be privately owned. Portfolios/organizations operating at a deficit would not consider funding options like a blended structure, concessionary debt, or commercial loans as they would have a payback method/period.

Similarly, the preconditions for each funding mechanism are different. A positive cash flow or portfolio will be a significant criterion for a blended structure, debt, and commercial loans. In contrast, other funding mechanisms like Subsidy, Impact bonds, and CSR funding would not consider the cash flows as their main criteria would be a social impact.

Exhibit 22. Evaluation of funding mechanism based on needs and requisite preconditions

Considerations:			NEEDS					PRE-C	DNDIT	TIONS			
 Cash Flow Growth Rate Social Impact Data Management Ownership Model Past Experience 	Portfolio Operates at a Deficit	OPC station operates at a deficit	No CapEx Funding Available	Need Flexible Funding	High Risk/ Uncertain Conditions	Positive Cash Flow or Portfolio	Positive Cash Flow of OPC stations	Proven Record of Achieving Outcomes	Social Impact	Strong MEL & Data Management Systems	Cash flow growth rate > interest rate	Privately Owned	NET SCORE
Government Subsidy	Χ	Х	Х		Χ				Χ				2
Philanthropic Funding	Χ	Х			Χ			Χ	Χ	Χ			4
Social Impact Bond	Χ		Х	Χ	Χ			Χ	Χ	Χ			5
Results-Based Financing incl. carbon credits	Χ			Χ			Χ	Χ	Χ	Χ			6
Forgivable Loans	Χ			Χ			Χ	Χ	Χ	Χ			6
Blended structure (concessionary)			Х	Х		Χ		Χ	Χ	Χ	Х		2
Concessionary Debt			Х	Х		Χ		Χ	Χ	Х	Х		2
Blended structure (commercial)			Х	Х		Χ		Χ		Х	Х		1
Commercial Loans			Χ	Χ		Х		Χ		Х	Х		1
Equity			Х	Х	Х			Х			Х	Χ	0

SWE implementers prioritize funding mechanisms that align with the organization's mission and values and do not place a significant financial burden on them. Therefore, they are not interested in repayable funding mechanisms, which typically require repayment of the funds over a specified period with interest.

ANNEXURES

1. SWE Market: PESTEL Analysis

The PESTEL [Political, Economic, Social, Technological, Environmental and Legal] analysis of macro trends impacting the SWEs indicate that increasing water crises, global climate change, and urban water management sectors will propel the water ATM market demand and are complementary solution to piped water in India.

Exhibit 23. PESTEL Analysis of the SWE market

POLITICAL

- Policy and enabling environment for Safe Water Enterprises (SWEs)
- SWEs are funded and regulated under the Government

- Innovations like Remote Monitoring Systems, Solar, UV Mobile applications and digital payments support SWEs
- Technological glitches can lead to downtime

ECONOMICAL

- Increasing SWEs in India
- Affordable price: INR 0.25 5/l of treated water
- SWEs generate livelihoods Threat to sustainability of SWEs: need funding for viability

ENVIRONMENTAL

- · SWEs Hazard to the local environment
- Increase in temperature and rainfall influences the demand for water from SWEs

SOCIAL

- · Inclusive and equitable access to safe water
- Beyond the Pipe community has ability to pay but there is lack of willingness to pay

- · Non-compliance of water closure of SWEs
- Directives on the source water abstraction

2. SWEs: SWOT Analysis

Exhibit 24. SWOT Analysis of Safe Water Enterprises



Strength

Inclusive approach: community participation in the process right from planning and implementation to the monitoring of activities

Local, Regional, and National Governments have a coordinated involvement in safe water supply

Existence of Standardized education content - SOPs, Resource material, Training modules, communication material for specific segments-posters, leaflets, flipcharts, etc. for water health-related awareness.

SWEs are proven model



Weakness

Poor convergence between various State departments and schemes Tender award based on L1 (lowest criteria) often results in the selection of sub-optimal agency

Lack of adequate monitoring and evaluation processes in SWE project

Inadequate water pricing

Lack of devolution of funds, functions, and functionaries

Lack of skilled technicians for SWEs



Opportunity

Increased investment from international funders & corporates invested in water

Enhanced government focus through existing policies to ensure safe water supply resulting in budget allocation for water supply infrastructure.

Availability of tenders, PPP agreements, and service contracts to manage piped water supply technicians, mechanics, contractors, operators, and other service providers



Threat

Climate change Impacting the raw water supply and SWEs functioning

Lack of investment in SWE infrastructure due to the economic crisis (wastewater treatment plants, pipelines, saving measures, etc).

Poor retention of qualified trainers in SWEs

Full cost recovery is a challenge due to affordable pricing

The SWOT - Strength, Weakness. Opportunity, and Threat analysis of SWEs indicates that SWEs are ready for expansion and scale-up in India.

3. SWE Market Environment. Potential and Investment

References for the SWE market potential and investment:

- Total Population. World Bank (2021). Data. <u>Population, total India | Data</u> (worldbank.org)
- Urban population. World Bank (2021). Data. Urban population India | Data (worldbank.org)
- Rural population. World Bank (2021). Data. Rural population India | Data (worldbank.org)
- 4. Total Population with PWS. (JJM IMIS). Data. https://ejalshakti.gov.in/IMISReports/Reports/Physical/rpt RWS PWSPopulation S.asp x?Rep=o&RP=Y
- Rural with safely managed drinking water source JMP. (2020). JMP. JMP (washdata.org)
- 6. GWCL Tariff Proposal. (2022). https://www.gwcl.com.gh/2022-gwcl-tariff-proposal/
- 7. Water Availability. Groundwater (2022). Highlights of Dynamic Ground Water Resource Assessment Report – 2022 | (newsonair.com)
- Water Availability. Surface water (2022). Water Index (niti.gov.in)
- 9. USAID. (2021). Water Resources Profile Series-India. Globalwaters.org. india country profile final.pdf (globalwaters.org)
- 10. India Burden of Disease 2021. Lok Sabha Starred Questions: borgenmagazine.com/waterpollution-in-india/
- 11. Under 5 mortality rate, 2021, National Family Health Survey 5
- 12. WorldAtlas. (2020). Countries by life expectancy. World Bank.
- 13. Literacy rate. 2022. Literacy Rate in India 2022 | Kerala & Bihar Literacy Rate 2022 The **Global Statistics**
- 14. Countries ranked by access to electricity (% of the population). (2020). IndexMundi-Country Facts. India - Access to electricity (% of the population) (indexmundi.com)
- 15. Average electricity end-user tariff in India 2021 India: cost of state electricity supply Statista
- 16. Sustainable development report (2022). Sustainable Development Report 2022 (sdgindex.org)
- 17. EPI rank India | Environmental Performance Index (vale.edu)
- 18. Ease of Doing Business Rankings. (2019). World Bank. Doing Business in India World Bank Group
- 19. Competitiveness rankings. (2019). Global Competitiveness Index. Global Competitiveness Index 4.0 2019 Report GCC Results | EEAS Website (europa.eu)
- 20. Foreign direct investment (FDI) in India 2022. Foreign direct investments in India statistics & facts | Statista; Foreign Direct Investment (FDI) - Indian Economy Notes (prepp.in); India Foreign Direct Investment: % of GDP, 2004 – 2023 | CEIC Data

4. Tender Summary

Exhibit 25. Summary of Tenders issued by various States in India (2020-2023)

	1	TENDER SUM	<u> </u>			
#	State	Tender Description	Tender Issue Period	Tender Ref. No.	Urban/ Rural	Units
1	Andaman &	Drinking Water ATM / Water Vending	Mar-20	GEM/2020/B/	Urban	8
	Nicobar	Machine (8 pieces) E-Tender for Supply, Installation,	Mar-20	680766	Urban	1
		Commissioning, Testing & AMC of 250	1-141 20		Orban	1
		LPH RO Water Purifier Plant at				
		Dolphin Beach Resort, Swaraj Dweep Drinking Water ATM / Water Vending	Mar-20	GEM/2019/B/3	Rural	1
		Machine (1 pieces)	Mai-20	68367	Mulai	1
		Drinking Water ATM / Water Vending	Mar-20	GEM/2020/B/	Rural	5
		Machine (5 pieces)	Mar-20	506175 GEM/2020/B/	Dunal	8
		Drinking Water ATM / Water Vending Machine (8 pieces)	Mar-20	GEM/2020/B/ 544014	Rural	8
2	Bihar	Drinking Water ATM / Water Vending	Dec-19	GEM/2019/B/4	Urban	1
		Machine (1 pieces)	7	43610	77.1	
		Drinking Water ATM / Water Vending Machine (10 pieces)	Dec-19	GEM/2019/B/4 53602	Urban	10
		Drinking Water ATM / Water Vending	May-20	GEM/2020/B/	Urban	5
		Machine (5 pieces)	_	635298		
3	Chattisgarh	Operation and Maintenance of Reverse Osmosis Plants with Solar Powered	Mar-22	NIT No: 9900236983	Rural	7
		ATMs and Delivery of Safe Drinking		9900230963		
		Water at Seven Different Villages				
		around NTPC Sipat for 2 years.	May-20	GEM/2020/B/	Urban	,
		Drinking Water ATM / Water Vending Machine (4 pieces)	мау-20	641810	Orban	4
4	Delhi	Installation Of 150 Reverse Osmosis	Dec-21	DJB/EE(Proje	Urban	150
		(R.O) Plants And Water Dispensing		ct)W-VIII/F-		
		Units (Wdus) At Various Parts Of Delhi On Design, Build, Finance, Operate And		2(159)/2021/		
		Transfer (Dbfot) Basis				
5	Gujarat	Request for proposal For Setting up of	2017-2018	GSCDL-	Urban	10
		Water ATM for Safe Drinking Water including Designing, financing,		WATM-RFP- Infra-1-2017/18		
		constructing / installing, operating and		111114 1 2017/10		
		maintaining of Water ATMs and				
		vending of water from Water ATMs at Public Places through Public Private				
		Partnership (PPP) at designated				
		locations under "Smart City Mission" at				
		Gandhinagar City. Drinking Water ATM / Water Vending	Dec-19	GEM/2019/B/4	Urban	2
		Machine (3 pieces)	Dec-19	42671	Orbaii	3
		Drinking Water ATM / Water Vending	Jan-20	GEM/2019/B/4	Rural	7
		Machine (7 pieces)	Fob oo	66673	Dural	10
		Drinking Water ATM / Water Vending Machine (18 pieces)	Feb-22	GEM/2022/B/1 899752	Rural	18
		Bids Are Invited For Ro Plant,	Mar-23	36461534	Urban	2
		City-Morbi	Manas	00,0000	TT-1	
		Bids Are Invited For Ro Plant With Water Cooler Ro Total Quantity: 8	Mar-23	36460690	Urban	8
		City-Tapi				
		Drinking Water ATM / Water Vending	Mar-22	GEM/2022/B/1	Rural	4
6	Haryana	Machine (4 pieces) Bids Are Invited For Ro Plant Ro	Mar-22	969616 36461443	Rural	10
	11ai yaiia	System Total Quantity: 10	P101-22	30401443	isutat	10
7	Jammu &	Drinking Water ATM / Water Vending	Oct-21	GEM/2021/B/1	Urban	1
	Kashmir	Machine (1 pieces) Drinking Water ATM / Water Vending	Con co	601182 GEM/2022/B/2	Urban	
		Machine (2 pieces)	Sep-22	GEM/2022/B/2 510923	orban	2
8	Jharkhand	Drinking Water ATM / Water Vending	Oct-19	GEM/2019/B/3	Urban	1
1		Machine (1 pieces)		87610		

		Drinking Water ATM / Water Vending Machine (2 pieces)	Oct-19	GEM/2019/RA /22058	Urban	2
9	Karnataka	Drinking Water ATM / Water Vending Machine (1 piece)	2020	GEM/2020/B/ 688224	Urban	1
1 0	Kerala	Tender for Installation of RO Plant in Pookkottur Phc	Jan-23	35817086	Rural	1
		Bids invited for RO Plant Total Quantity: 2	Feb-23	36640172	Urban	1
11	Ladakh	Design, Supply, Installation, Testing, Commissioning and Maintenance of 25 nos. of Water ATMs of 250 LPH capacity with kiosk at different locations (public places) in the districts of Leh and Kargil under UT of Ladakh	2020-2021	NHIDCL/Infr a/Ladakh/Ten der/2020-21/76	Rural	25
12	Madhya	Water Purifier and Filter	May-22	22022-A	Urban	23
	Pradesh	Request for proposal for Setting up of 10 nos Water ATM for Safe Drinking Water including Built, Operate and Transfer of Water ATMs and vending of water from Water ATMs of 500 litre capacity at Public Places through Public Private Partnership (PPP) at designated locations under Dewas City	Nov-20	CME togs	Urban	10
		Water Purifier ATM	Apr-19	SME-1251	Urban	1
		Complete supply and installation of RO plant and chiller with coin operated water vending ATM having 2000 liter per hour capacity	2019	1087 Tarana/2019	Urban	1
		Empanelment of Agencies for Supply, Installation, Operations and maintenance of Compact Water Purifier & Cooler at 100 Locations in Indore	Feb-19	75/ISCDL/18- 19	Urban	100
		Drinking Water ATM / Water Vending Machine (1 pieces)	Dec-19	GEM/2019/B/4 61127	Urban	1
		Two water ATMs, MP	Jun-22	GEM/2022/B/2 214782	Urban	2
13	Odisha	Drinking Water ATM / Water Vending Machine (5 pieces) - Power Grid Corporation of India Limited	Mar-20	GEM/2020/B/ 589323	Urban	5
		Drinking Water ATM / Water Vending Machine (3 pieces)	Feb-22	GEM/2022/B/1 902238	Rural	3
		Drinking Water ATM / Water Vending Machine (10 pieces)	May-22	GEM/2022/RA /109219	Urban	10
14	Pune (Central railway)	Installation and Operation of Water Vending Machine on basis at various Railway Stations	Apr-22	Pune/C/Catg/ WVM/Cluster 3/Pune/22	Rural	3
15	Punjab	Bids Are Invited For Ro Plant Mse Ro 500Lph With Storage Tank 500 Ltr Capacity Wash Basin With Stand, Plumber And Other Fittings, Pre- Fabricated Shed Size 10 Ft X 10Ft X 10Ft With Plinth And Tiles Total Quantity: 2	Mar-23	36459845	Rural	2
16	Rajasthan	Providing, Installation & commissioning of Coin Operated Water vending Machine (water ATM) with 1000 LPH RO Plant and Chiller capacity 2 ton Including 5 year O&M at 1. Lahoti Chowk/Kua 2. Chacha Nehru Park 3. Near Ambedkar School, Karmchari Colony Nokha. Tender Document for Balance work of	Dec-20	NIT No	Urban Rural	92
		Providing, Installation & commissioning of 92 Nos. Reverse Osmosis plants including operation and maintenance for a period of seven years after installation in various water quality		61/2021-22		

1	I	affected villages of Rajasthan in	İ	I	I	1
		districts Ajmer, Bhilwara, Nagaur &				
		Tonk (Region Ajmer)				
		Providing, Installation &		OFFICE OF	Rural	3
		commissioning of Coin Operated		THE	IIIIII	"
		Water Vending Machine (water ATM)		MUNICIPAL		
		with 1000 LPH RO Plant and Chiller		BOARD		
		capacity 2 ton Including 5-year O&M at		NOKHA		
		1. Lahoti Chowk/Kua 2. Chacha Nehru		BIKANER		
		Park 3. Near Ambedkar School,				
		Karmchari Colony Nokha.				
		UV Water Purifier (50 LPH)	Aug-21	NIB-613/2021-	Urban	2
				22		
		Drinking Water ATM / Water Vending	Oct-19	GEM/2019/B/3	Urban	1
		Machine (1 pieces)		72150		
		Drinking Water ATM / Water Vending	Feb-20	GEM/2020/B/	Urban	5
		Machine (5 pieces)		522852		
		Drinking Water ATM / Water Vending	Apr-20	GEM/2020/B/	Urban	2
		Machine (2 pieces)		620281	012011	_
		Drinking Water ATM / Water Vending	Aug-22	GEM/2022/B/2	Urban	1
		Machine (1 pieces)		372910		
17	Tripura	Drinking Water ATM / Water Vending	Sep-22	GEM/2022/B/2	Urban	1
	_	Machine (1 piece)	_	457912		
18	Uttar	Request for Proposal for Setting up	2021	716/MSCL/202	Urban	1
	Pradesh	Solar Based Water ATM for Safe		1(1)		
		Drinking Water including Designing,		'		
		Construction / Installation, Operating				
		and Maintenance of Solar based Water				
		ATMs for Period of 3Years in				
		Moradabad Smart City				
		30 Smart Drinking water Station in	Apr-22		Rural	30
		Chandpur (Bijnor)	_			
		Bids Are Invited for Water Purification	2023	37211114	Urban	1
		System (Q3) Total Quantity: 1				
		11 R.O. Plants	2022-2023	80/E-	Urban	11
		11 R.O. Plants	2022-2023	80/E- Tendering/20	Urban	11
			2022-2023	Tendering/20 22-23		11
		Drinking Water ATM / Water Vending	2022-2023	Tendering/20 22-23 GEM/2022/B/2	Urban Urban	2
		Drinking Water ATM / Water Vending Machine (Q3)	2022	Tendering/20 22-23 GEM/2022/B/2 145897	Urban	2
		Drinking Water ATM / Water Vending Machine (Q3) Drinking Water ATM / Water Vending	_	Tendering/20 22-23 GEM/2022/B/2 145897 GEM/2019/B/3		
		Drinking Water ATM / Water Vending Machine (Q3) Drinking Water ATM / Water Vending Machine (5 pieces) (Under PAC)	2022	Tendering/20 22-23 GEM/2022/B/2 145897 GEM/2019/B/3 57823	Urban Urban	2
		Drinking Water ATM / Water Vending Machine (Q3) Drinking Water ATM / Water Vending Machine (5 pieces) (Under PAC) Drinking Water ATM / Water Vending	2022	Tendering/20 22-23 GEM/2022/B/2 145897 GEM/2019/B/3 57823 GEM/2020/B/	Urban	2
		Drinking Water ATM / Water Vending Machine (Q3) Drinking Water ATM / Water Vending Machine (5 pieces) (Under PAC)	2022	Tendering/20 22-23 GEM/2022/B/2 145897 GEM/2019/B/3 57823	Urban Urban	2 5
		Drinking Water ATM / Water Vending Machine (Q3) Drinking Water ATM / Water Vending Machine (5 pieces) (Under PAC) Drinking Water ATM / Water Vending Machine (1 pieces) Drinking Water ATM / Water Vending	2022	Tendering/20 22-23 GEM/2022/B/2 145897 GEM/2019/B/3 57823 GEM/2020/B/ 516476 GEM/2020/B/	Urban Urban	2 5
		Drinking Water ATM / Water Vending Machine (Q3) Drinking Water ATM / Water Vending Machine (5 pieces) (Under PAC) Drinking Water ATM / Water Vending Machine (1 pieces) Drinking Water ATM / Water Vending Machine (2 pieces)	2022 2019 2020 2020	Tendering/20 22-23 GEM/2022/B/2 145897 GEM/2019/B/3 57823 GEM/2020/B/ 516476 GEM/2020/B/ 550572	Urban Urban Urban Urban	2 5 1 2
		Drinking Water ATM / Water Vending Machine (Q3) Drinking Water ATM / Water Vending Machine (5 pieces) (Under PAC) Drinking Water ATM / Water Vending Machine (1 pieces) Drinking Water ATM / Water Vending Machine (2 pieces) Drinking Water ATM / Water Vending Water Water ATM / Water Vending Water Water ATM / Water Vending	2022 2019 2020	Tendering/20 22-23 GEM/2022/B/2 145897 GEM/2019/B/3 57823 GEM/2020/B/ 516476 GEM/2020/B/ 550572 GEM/2020/B/	Urban Urban Urban	2 5 1
		Drinking Water ATM / Water Vending Machine (Q3) Drinking Water ATM / Water Vending Machine (5 pieces) (Under PAC) Drinking Water ATM / Water Vending Machine (1 pieces) Drinking Water ATM / Water Vending Machine (2 pieces) Drinking Water ATM / Water Vending Machine (8 pieces)	2022 2019 2020 2020 2020	Tendering/20 22-23 GEM/2022/B/2 145897 GEM/2019/B/3 57823 GEM/2020/B/ 516476 GEM/2020/B/ 550572 GEM/2020/B/ 599869	Urban Urban Urban Urban Urban Urban	2 5 1 2 8
		Drinking Water ATM / Water Vending Machine (Q3) Drinking Water ATM / Water Vending Machine (5 pieces) (Under PAC) Drinking Water ATM / Water Vending Machine (1 pieces) Drinking Water ATM / Water Vending Machine (2 pieces) Drinking Water ATM / Water Vending Machine (8 pieces) Drinking Water ATM / Water Vending Machine (8 pieces)	2022 2019 2020 2020	Tendering/20 22-23 GEM/2022/B/2 145897 GEM/2019/B/3 57823 GEM/2020/B/ 516476 GEM/2020/B/ 550572 GEM/2020/B/ 599869 GEM/2020/B/	Urban Urban Urban Urban	2 5 1 2
		Drinking Water ATM / Water Vending Machine (Q3) Drinking Water ATM / Water Vending Machine (5 pieces) (Under PAC) Drinking Water ATM / Water Vending Machine (1 pieces) Drinking Water ATM / Water Vending Machine (2 pieces) Drinking Water ATM / Water Vending Machine (8 pieces) Drinking Water ATM / Water Vending Machine (8 pieces)	2022 2019 2020 2020 2020 2020	Tendering/20 22-23 GEM/2022/B/2 145897 GEM/2019/B/3 57823 GEM/2020/B/ 516476 GEM/2020/B/ 550572 GEM/2020/B/ 599869 GEM/2020/B/ 627220	Urban Urban Urban Urban Urban Urban Urban	2 5 1 2 8
		Drinking Water ATM / Water Vending Machine (Q3) Drinking Water ATM / Water Vending Machine (5 pieces) (Under PAC) Drinking Water ATM / Water Vending Machine (1 pieces) Drinking Water ATM / Water Vending Machine (2 pieces) Drinking Water ATM / Water Vending Machine (8 pieces) Drinking Water ATM / Water Vending Machine (2 pieces) Drinking Water ATM / Water Vending Machine (2 pieces) Drinking Water ATM / Water Vending Machine (2 pieces)	2022 2019 2020 2020 2020	Tendering/20 22-23 GEM/2022/B/2 145897 GEM/2019/B/3 57823 GEM/2020/B/ 516476 GEM/2020/B/ 550572 GEM/2020/B/ 599869 GEM/2020/B/ 627220 GEM/2020/B/	Urban Urban Urban Urban Urban Urban	2 5 1 2 8
		Drinking Water ATM / Water Vending Machine (Q3) Drinking Water ATM / Water Vending Machine (5 pieces) (Under PAC) Drinking Water ATM / Water Vending Machine (1 pieces) Drinking Water ATM / Water Vending Machine (2 pieces) Drinking Water ATM / Water Vending Machine (8 pieces) Drinking Water ATM / Water Vending Machine (2 pieces) Drinking Water ATM / Water Vending Machine (2 pieces) Drinking Water ATM / Water Vending Machine (3 pieces)	2022 2019 2020 2020 2020 2020 May-20	Tendering/20 22-23 GEM/2022/B/2 145897 GEM/2019/B/3 57823 GEM/2020/B/ 516476 GEM/2020/B/ 550572 GEM/2020/B/ 599869 GEM/2020/B/ 627220 GEM/2020/B/ 627303	Urban Urban Urban Urban Urban Urban Urban Urban	2 5 1 2 8 2
		Drinking Water ATM / Water Vending Machine (Q3) Drinking Water ATM / Water Vending Machine (5 pieces) (Under PAC) Drinking Water ATM / Water Vending Machine (1 pieces) Drinking Water ATM / Water Vending Machine (2 pieces) Drinking Water ATM / Water Vending Machine (8 pieces) Drinking Water ATM / Water Vending Machine (2 pieces) Drinking Water ATM / Water Vending Machine (2 pieces) Drinking Water ATM / Water Vending Machine (3 pieces) Drinking Water ATM / Water Vending Machine (3 pieces)	2022 2019 2020 2020 2020 2020	Tendering/20 22-23 GEM/2022/B/2 145897 GEM/2019/B/3 57823 GEM/2020/B/ 516476 GEM/2020/B/ 550572 GEM/2020/B/ 599869 GEM/2020/B/ 627220 GEM/2020/B/ 627303 GEM/2020/B/	Urban Urban Urban Urban Urban Urban Urban	2 5 1 2 8
		Drinking Water ATM / Water Vending Machine (Q3) Drinking Water ATM / Water Vending Machine (5 pieces) (Under PAC) Drinking Water ATM / Water Vending Machine (1 pieces) Drinking Water ATM / Water Vending Machine (2 pieces) Drinking Water ATM / Water Vending Machine (8 pieces) Drinking Water ATM / Water Vending Machine (2 pieces) Drinking Water ATM / Water Vending Machine (2 pieces) Drinking Water ATM / Water Vending Machine (3 pieces) Drinking Water ATM / Water Vending Machine (2 pieces)	2022 2019 2020 2020 2020 2020 May-20 Dec-20	Tendering/20 22-23 GEM/2022/B/2 145897 GEM/2019/B/3 57823 GEM/2020/B/ 516476 GEM/2020/B/ 550572 GEM/2020/B/ 599869 GEM/2020/B/ 627220 GEM/2020/B/ 627303 GEM/2020/B/ 909219	Urban	2 5 1 2 8 2 3
		Drinking Water ATM / Water Vending Machine (Q3) Drinking Water ATM / Water Vending Machine (5 pieces) (Under PAC) Drinking Water ATM / Water Vending Machine (1 pieces) Drinking Water ATM / Water Vending Machine (2 pieces) Drinking Water ATM / Water Vending Machine (8 pieces) Drinking Water ATM / Water Vending Machine (2 pieces) Drinking Water ATM / Water Vending Machine (3 pieces) Drinking Water ATM / Water Vending Machine (3 pieces) Drinking Water ATM / Water Vending Machine (2 pieces) Drinking Water ATM / Water Vending Machine (2 pieces)	2022 2019 2020 2020 2020 2020 May-20	Tendering/20 22-23 GEM/2022/B/2 145897 GEM/2019/B/3 57823 GEM/2020/B/ 516476 GEM/2020/B/ 550572 GEM/2020/B/ 599869 GEM/2020/B/ 627220 GEM/2020/B/ 627303 GEM/2020/B/ 909219 GEM/2021/B/1	Urban Urban Urban Urban Urban Urban Urban Urban	2 5 1 2 8 2
		Drinking Water ATM / Water Vending Machine (Q3) Drinking Water ATM / Water Vending Machine (5 pieces) (Under PAC) Drinking Water ATM / Water Vending Machine (1 pieces) Drinking Water ATM / Water Vending Machine (2 pieces) Drinking Water ATM / Water Vending Machine (8 pieces) Drinking Water ATM / Water Vending Machine (2 pieces) Drinking Water ATM / Water Vending Machine (3 pieces) Drinking Water ATM / Water Vending Machine (2 pieces) Drinking Water ATM / Water Vending Machine (2 pieces) Drinking Water ATM / Water Vending Machine (3 pieces)	2022 2019 2020 2020 2020 2020 May-20 Dec-20	Tendering/20 22-23 GEM/2022/B/2 145897 GEM/2019/B/3 57823 GEM/2020/B/ 516476 GEM/2020/B/ 550572 GEM/2020/B/ 599869 GEM/2020/B/ 627220 GEM/2020/B/ 627303 GEM/2020/B/ 909219 GEM/2021/B/1 101499	Urban	2 5 1 2 8 2 3 2
		Drinking Water ATM / Water Vending Machine (Q3) Drinking Water ATM / Water Vending Machine (5 pieces) (Under PAC) Drinking Water ATM / Water Vending Machine (1 pieces) Drinking Water ATM / Water Vending Machine (2 pieces) Drinking Water ATM / Water Vending Machine (8 pieces) Drinking Water ATM / Water Vending Machine (2 pieces) Drinking Water ATM / Water Vending Machine (3 pieces) Drinking Water ATM / Water Vending Machine (2 pieces) Drinking Water ATM / Water Vending Machine (2 pieces) Drinking Water ATM / Water Vending Machine (3 pieces) Drinking Water ATM / Water Vending Machine (3 pieces)	2022 2019 2020 2020 2020 2020 May-20 Dec-20	Tendering/20 22-23 GEM/2022/B/2 145897 GEM/2019/B/3 57823 GEM/2020/B/ 516476 GEM/2020/B/ 550572 GEM/2020/B/ 627220 GEM/2020/B/ 627303 GEM/2020/B/ 909219 GEM/2021/B/1 101499 GEM/2021/B/1	Urban	2 5 1 2 8 2 3
		Drinking Water ATM / Water Vending Machine (Q3) Drinking Water ATM / Water Vending Machine (5 pieces) (Under PAC) Drinking Water ATM / Water Vending Machine (1 pieces) Drinking Water ATM / Water Vending Machine (2 pieces) Drinking Water ATM / Water Vending Machine (8 pieces) Drinking Water ATM / Water Vending Machine (2 pieces) Drinking Water ATM / Water Vending Machine (3 pieces) Drinking Water ATM / Water Vending Machine (2 pieces) Drinking Water ATM / Water Vending Machine (2 pieces) Drinking Water ATM / Water Vending Machine (3 pieces) Drinking Water ATM / Water Vending Machine (3 pieces) Drinking Water ATM / Water Vending Machine (3 pieces)	2022 2019 2020 2020 2020 2020 May-20 Dec-20 Mar-21 Mar-21	Tendering/20 22-23 GEM/2022/B/2 145897 GEM/2019/B/3 57823 GEM/2020/B/ 516476 GEM/2020/B/ 550572 GEM/2020/B/ 599869 GEM/2020/B/ 627220 GEM/2020/B/ 627303 GEM/2020/B/ 909219 GEM/2021/B/1 101499 GEM/2021/B/1 116654	Urban	2 5 1 2 8 2 3 2 3
		Drinking Water ATM / Water Vending Machine (Q3) Drinking Water ATM / Water Vending Machine (5 pieces) (Under PAC) Drinking Water ATM / Water Vending Machine (1 pieces) Drinking Water ATM / Water Vending Machine (2 pieces) Drinking Water ATM / Water Vending Machine (8 pieces) Drinking Water ATM / Water Vending Machine (2 pieces) Drinking Water ATM / Water Vending Machine (3 pieces) Drinking Water ATM / Water Vending Machine (2 pieces) Drinking Water ATM / Water Vending Machine (2 pieces) Drinking Water ATM / Water Vending Machine (3 pieces) Drinking Water ATM / Water Vending Machine (3 pieces) Drinking Water ATM / Water Vending Machine (3 pieces)	2022 2019 2020 2020 2020 2020 May-20 Dec-20	Tendering/20 22-23 GEM/2022/B/2 145897 GEM/2019/B/3 57823 GEM/2020/B/ 516476 GEM/2020/B/ 550572 GEM/2020/B/ 627220 GEM/2020/B/ 627303 GEM/2020/B/ 909219 GEM/2021/B/1 101499 GEM/2021/B/1 116654 GEM/2021/B/1	Urban	2 5 1 2 8 2 3 2
		Drinking Water ATM / Water Vending Machine (Q3) Drinking Water ATM / Water Vending Machine (5 pieces) (Under PAC) Drinking Water ATM / Water Vending Machine (1 pieces) Drinking Water ATM / Water Vending Machine (2 pieces) Drinking Water ATM / Water Vending Machine (8 pieces) Drinking Water ATM / Water Vending Machine (2 pieces) Drinking Water ATM / Water Vending Machine (3 pieces) Drinking Water ATM / Water Vending Machine (2 pieces) Drinking Water ATM / Water Vending Machine (3 pieces) Drinking Water ATM / Water Vending Machine (3 pieces) Drinking Water ATM / Water Vending Machine (3 pieces) Drinking Water ATM / Water Vending Machine (3 pieces) Drinking Water ATM / Water Vending Machine (3 pieces)	2022 2019 2020 2020 2020 2020 May-20 Dec-20 Mar-21 Mar-21 Mar-21	Tendering/20 22-23 GEM/2022/B/2 145897 GEM/2019/B/3 57823 GEM/2020/B/ 516476 GEM/2020/B/ 550572 GEM/2020/B/ 627220 GEM/2020/B/ 627303 GEM/2020/B/ 909219 GEM/2021/B/1 101499 GEM/2021/B/1 116654 GEM/2021/B/1 117226	Urban	2 5 1 2 8 2 3 2 3 3
		Drinking Water ATM / Water Vending Machine (Q3) Drinking Water ATM / Water Vending Machine (5 pieces) (Under PAC) Drinking Water ATM / Water Vending Machine (1 pieces) Drinking Water ATM / Water Vending Machine (2 pieces) Drinking Water ATM / Water Vending Machine (8 pieces) Drinking Water ATM / Water Vending Machine (2 pieces) Drinking Water ATM / Water Vending Machine (3 pieces) Drinking Water ATM / Water Vending Machine (2 pieces) Drinking Water ATM / Water Vending Machine (3 pieces) Drinking Water ATM / Water Vending Machine (3 pieces) Drinking Water ATM / Water Vending Machine (3 pieces) Drinking Water ATM / Water Vending Machine (3 pieces) Drinking Water ATM / Water Vending Machine (2 pieces) Drinking Water ATM / Water Vending Machine (2 pieces)	2022 2019 2020 2020 2020 2020 May-20 Dec-20 Mar-21 Mar-21	Tendering/20 22-23 GEM/2022/B/2 145897 GEM/2019/B/3 57823 GEM/2020/B/ 516476 GEM/2020/B/ 550572 GEM/2020/B/ 627220 GEM/2020/B/ 627303 GEM/2020/B/ 909219 GEM/2021/B/1 101499 GEM/2021/B/1 116654 GEM/2021/B/1 117226 GEM/2021/B/1	Urban	2 5 1 2 8 2 3 2 3
		Drinking Water ATM / Water Vending Machine (Q3) Drinking Water ATM / Water Vending Machine (5 pieces) (Under PAC) Drinking Water ATM / Water Vending Machine (1 pieces) Drinking Water ATM / Water Vending Machine (2 pieces) Drinking Water ATM / Water Vending Machine (8 pieces) Drinking Water ATM / Water Vending Machine (2 pieces) Drinking Water ATM / Water Vending Machine (3 pieces) Drinking Water ATM / Water Vending Machine (2 pieces) Drinking Water ATM / Water Vending Machine (3 pieces) Drinking Water ATM / Water Vending Machine (3 pieces) Drinking Water ATM / Water Vending Machine (3 pieces) Drinking Water ATM / Water Vending Machine (2 pieces) Drinking Water ATM / Water Vending Machine (2 pieces) Drinking Water ATM / Water Vending Machine (7 pieces)	2022 2019 2020 2020 2020 2020 May-20 Dec-20 Mar-21 Mar-21 Apr-21	Tendering/20 22-23 GEM/2022/B/2 145897 GEM/2019/B/3 57823 GEM/2020/B/ 516476 GEM/2020/B/ 550572 GEM/2020/B/ 627220 GEM/2020/B/ 627303 GEM/2020/B/ 909219 GEM/2021/B/1 101499 GEM/2021/B/1 116654 GEM/2021/B/1 117226 GEM/2021/B/1 153416	Urban	2 5 1 2 8 2 3 2 3 3 2
		Drinking Water ATM / Water Vending Machine (Q3) Drinking Water ATM / Water Vending Machine (5 pieces) (Under PAC) Drinking Water ATM / Water Vending Machine (1 pieces) Drinking Water ATM / Water Vending Machine (2 pieces) Drinking Water ATM / Water Vending Machine (8 pieces) Drinking Water ATM / Water Vending Machine (2 pieces) Drinking Water ATM / Water Vending Machine (3 pieces) Drinking Water ATM / Water Vending Machine (2 pieces) Drinking Water ATM / Water Vending Machine (3 pieces) Drinking Water ATM / Water Vending Machine (3 pieces) Drinking Water ATM / Water Vending Machine (3 pieces) Drinking Water ATM / Water Vending Machine (2 pieces) Drinking Water ATM / Water Vending Machine (2 pieces) Drinking Water ATM / Water Vending Machine (7 pieces) Drinking Water ATM / Water Vending Machine (7 pieces)	2022 2019 2020 2020 2020 2020 May-20 Dec-20 Mar-21 Mar-21 Mar-21	Tendering/20 22-23 GEM/2022/B/2 145897 GEM/2019/B/3 57823 GEM/2020/B/ 516476 GEM/2020/B/ 550572 GEM/2020/B/ 627220 GEM/2020/B/ 627303 GEM/2020/B/ 909219 GEM/2021/B/1 101499 GEM/2021/B/1 116654 GEM/2021/B/1 117226 GEM/2021/B/1 153416 GEM/2021/B/1	Urban	2 5 1 2 8 2 3 2 3 3
		Drinking Water ATM / Water Vending Machine (Q3) Drinking Water ATM / Water Vending Machine (5 pieces) (Under PAC) Drinking Water ATM / Water Vending Machine (1 pieces) Drinking Water ATM / Water Vending Machine (2 pieces) Drinking Water ATM / Water Vending Machine (8 pieces) Drinking Water ATM / Water Vending Machine (2 pieces) Drinking Water ATM / Water Vending Machine (3 pieces) Drinking Water ATM / Water Vending Machine (2 pieces) Drinking Water ATM / Water Vending Machine (3 pieces) Drinking Water ATM / Water Vending Machine (3 pieces) Drinking Water ATM / Water Vending Machine (3 pieces) Drinking Water ATM / Water Vending Machine (2 pieces) Drinking Water ATM / Water Vending Machine (2 pieces) Drinking Water ATM / Water Vending Machine (7 pieces) Drinking Water ATM / Water Vending Machine (1 pieces)	2022 2019 2020 2020 2020 2020 May-20 Dec-20 Mar-21 Mar-21 Apr-21 Apr-21	Tendering/20 22-23 GEM/2022/B/2 145897 GEM/2019/B/3 57823 GEM/2020/B/ 516476 GEM/2020/B/ 550572 GEM/2020/B/ 599869 GEM/2020/B/ 627220 GEM/2020/B/ 627303 GEM/2020/B/ 909219 GEM/2021/B/1 101499 GEM/2021/B/1 116654 GEM/2021/B/1 117226 GEM/2021/B/1 153416 GEM/2021/B/1 15859	Urban	2 5 1 2 8 2 3 2 3 3 2 7
		Drinking Water ATM / Water Vending Machine (Q3) Drinking Water ATM / Water Vending Machine (5 pieces) (Under PAC) Drinking Water ATM / Water Vending Machine (1 pieces) Drinking Water ATM / Water Vending Machine (2 pieces) Drinking Water ATM / Water Vending Machine (8 pieces) Drinking Water ATM / Water Vending Machine (2 pieces) Drinking Water ATM / Water Vending Machine (3 pieces) Drinking Water ATM / Water Vending Machine (2 pieces) Drinking Water ATM / Water Vending Machine (3 pieces) Drinking Water ATM / Water Vending Machine (3 pieces) Drinking Water ATM / Water Vending Machine (3 pieces) Drinking Water ATM / Water Vending Machine (2 pieces) Drinking Water ATM / Water Vending Machine (2 pieces) Drinking Water ATM / Water Vending Machine (7 pieces) Drinking Water ATM / Water Vending Machine (1 pieces) Drinking Water ATM / Water Vending	2022 2019 2020 2020 2020 2020 May-20 Dec-20 Mar-21 Mar-21 Apr-21	Tendering/20 22-23 GEM/2022/B/2 145897 GEM/2019/B/3 57823 GEM/2020/B/ 516476 GEM/2020/B/ 550572 GEM/2020/B/ 627220 GEM/2020/B/ 627303 GEM/2020/B/ 909219 GEM/2021/B/1 101499 GEM/2021/B/1 117226 GEM/2021/B/1 153416 GEM/2021/B/1 156859 GEM/2021/B/1	Urban	2 5 1 2 8 2 3 2 3 3 2
		Drinking Water ATM / Water Vending Machine (Q3) Drinking Water ATM / Water Vending Machine (5 pieces) (Under PAC) Drinking Water ATM / Water Vending Machine (1 pieces) Drinking Water ATM / Water Vending Machine (2 pieces) Drinking Water ATM / Water Vending Machine (8 pieces) Drinking Water ATM / Water Vending Machine (2 pieces) Drinking Water ATM / Water Vending Machine (3 pieces) Drinking Water ATM / Water Vending Machine (2 pieces) Drinking Water ATM / Water Vending Machine (3 pieces) Drinking Water ATM / Water Vending Machine (3 pieces) Drinking Water ATM / Water Vending Machine (3 pieces) Drinking Water ATM / Water Vending Machine (2 pieces) Drinking Water ATM / Water Vending Machine (7 pieces) Drinking Water ATM / Water Vending Machine (1 pieces) Drinking Water ATM / Water Vending Machine (1 pieces)	2022 2019 2020 2020 2020 2020 May-20 Dec-20 Mar-21 Mar-21 Apr-21 Apr-21 Sep-21	Tendering/20 22-23 GEM/2022/B/2 145897 GEM/2019/B/3 57823 GEM/2020/B/ 516476 GEM/2020/B/ 550572 GEM/2020/B/ 627220 GEM/2020/B/ 627303 GEM/2020/B/ 909219 GEM/2021/B/1 101499 GEM/2021/B/1 117226 GEM/2021/B/1 1153416 GEM/2021/B/1 156859 GEM/2021/B/1 476212	Urban	2 5 1 2 8 2 3 2 3 2 7
		Drinking Water ATM / Water Vending Machine (Q3) Drinking Water ATM / Water Vending Machine (5 pieces) (Under PAC) Drinking Water ATM / Water Vending Machine (1 pieces) Drinking Water ATM / Water Vending Machine (2 pieces) Drinking Water ATM / Water Vending Machine (8 pieces) Drinking Water ATM / Water Vending Machine (2 pieces) Drinking Water ATM / Water Vending Machine (3 pieces) Drinking Water ATM / Water Vending Machine (2 pieces) Drinking Water ATM / Water Vending Machine (3 pieces) Drinking Water ATM / Water Vending Machine (3 pieces) Drinking Water ATM / Water Vending Machine (3 pieces) Drinking Water ATM / Water Vending Machine (2 pieces) Drinking Water ATM / Water Vending Machine (2 pieces) Drinking Water ATM / Water Vending Machine (7 pieces) Drinking Water ATM / Water Vending Machine (1 pieces) Drinking Water ATM / Water Vending	2022 2019 2020 2020 2020 2020 May-20 Dec-20 Mar-21 Mar-21 Apr-21 Apr-21	Tendering/20 22-23 GEM/2022/B/2 145897 GEM/2019/B/3 57823 GEM/2020/B/ 516476 GEM/2020/B/ 550572 GEM/2020/B/ 627220 GEM/2020/B/ 627303 GEM/2020/B/ 909219 GEM/2021/B/1 101499 GEM/2021/B/1 117226 GEM/2021/B/1 153416 GEM/2021/B/1 156859 GEM/2021/B/1	Urban	2 5 1 2 8 2 3 2 3 3 2 7

		Drinking Water ATM / Water Vending Machine (2 pieces)	Sep-21	GEM/2021/B/1 507997	Urban	2
		Drinking Water ATM / Water Vending Machine (1 pieces)	Sep-21	GEM/2021/B/1 529585	Urban	1
		Drinking Water ATM / Water Vending Machine (3 pieces)	Oct-21	GEM/2021/B/1 551458	Urban	3
		Drinking Water ATM / Water Vending Machine (4 pieces)	Oct-21	GEM/2021/B/1 556101	Urban	4
		Drinking Water ATM / Water Vending Machine (2 pieces)	Oct-21	GEM/2021/B/1 575516	Urban	2
		Drinking Water ATM / Water Vending Machine (2 pieces) Drinking Water ATM / Water Vending	Nov-21 Nov-21	GEM/2021/B/1 621744 GEM/2021/B/1	Urban Urban	2
		Machine (4 pieces) Drinking Water ATM / Water Vending	Nov-21	GEM/2021/B/1 623763 GEM/2021/B/1	Urban	3
		Machine (3 pieces) Drinking Water ATM / Water Vending	May-22	630550 GEM/2022/B/2	Urban	25
		Machine (25 pieces) Drinking Water ATM / Water Vending	May-22	127315 GEM/2022/B/2	Urban	1
		Machine (1 pieces) Drinking Water ATM / Water Vending	Jul-22	184353 GEM/2022/B/2	Urban	3
		Machine (3 pieces) Drinking Water ATM / Water Vending	Sep-22	302659 GEM/2022/B/2	Urban	1
		Machine (1 pieces) Tender For 1000 LPH RO WATER	Feb-23	514538 4227916230225	012011	1
		PLANT CHILLER AND BORRING IN PRIMARY HEALTH CENTRE AND ISTALLATION		-0		
19	Uttarakhand	Supply and Installation of 100 Nos. water ATM at various palace of Char Dham Yatra Marg (Uttarakhand), and its appurtenant works with testing commissioning and handing over to maintenance body after proper completion of including supply of all material, labour, T&P etc. complete.	25-Feb-23	1569 / NIVIDA / 466	Rural	100
2	West Bengal	Tender for Installation of Water Treatment Plant at Gangajalghati PHC	Apr-23	37213370	Rural	1
		Tender for Community Drinking Water Purification Plant with Spot Source For Removal Of Arsenic, Iron, Bacteria Etc. Present in Ground Water At Village Sitanagar Under Kalinagar-Ii GP	Apr-23	37213167	Rural	1
		Tender For Water Treatment Plant With Solar System At Uttar Tola Madrasa At New Simulia	Apr-23	37213064	Rural	1
		Tender For Water Treatment Plant With Solar System Near House Of Bahadur At Dakshin Daitan	Apr-23	37212986	Rural	1
		Appointment Of Fabricators For Portable Container Toilets/ Water Koisks/ Prefab Panchayat Bhawan, Classrooms - SAIL	Jun-22	SAIL/ CMO/M/ EOI/ June 2022	Urban	5

5. SWE Practitioners (Non-exhaustive List)

Exhibit 26. List of SWE Practitioners in India

	Sopar Bala Vikasa	Maithri Aquatech	NaandiFoundatio (No details about their water busi)	r Rite Water Solutions	Safe Water Network	Sarvajal	Water For People	Waterlife	Water Health International	Josab	SRPEPL	SMAAT India	Swajal (name changed to boon)	Janajal	Drinkwell	Akshay Swachl Jal (iField Energ
Year established	1991	2016	1998	2009	2009	2008	1996	2008	1995	1999	1988	2006	2011	2013	2013	2013
Number of Supply inits*	1400	198	408	2327	350	1965	619+1,321 (school)+69 clinic (including WASH) =2009	4000	>650	250	2000	1,685	250	32	200	600
Location	5 States	Telangana	5 States	6 States	4 States	20 States	5 States	12 states	14 States	2 States	4 States	PAN India	7 States	4 States	5 countries	19 States
conomic nodel**	CMS		PPP	PPP	CMS	CMS/Franchisee/PPP	CMS	PPP/ Franchisee	PPP	Private (BOO)	Private	CMS	Franchisee	CMS	Micro Franchisee	
Ownership of kiosks	Community	Self/Community	Self for 5-10 years, then transfer to community	Government for 3-5 years, then transfer to community	Community/Local Entrepreneur/SHG	Self (local entrepreneur leases the plant)	Community	Local Entrepreneur	Self for 25 years, the transfer to commun		Self	Community/ local entrepreneur	Franchise Owner	Self		
Management of perations	Community	Self/Community	Self for 5-10 years, then transferred to community	Self for 3-5 years, then transfer to community	Community/Local Entrepreneur/SHG	Community/local entrepreneur	Community	Self (first 5-15 years, according to contract)	Self for 25 years, the transfer to communi		Self	Local community	Self/Local Entrepreneur	Self		
Capacity(LPH)	250-2,000	6-2000	1,000	500-2000	1000	250-2000	600-720	1000	1000 - 2,000	4000	_	80 (2000 L per day)		15000 L per day		500-1500 LPH
apacity/plant People served)	800-3,200	4-3,200	-	<1000	5,000-8,000, depending on power availability	110,000	-	2000	8,000-20,000		4,000		-		0.25m	1700
Principal technology	RO	Atmospheric Water Generators: Carbon filtration, Sediment filtration, UV, Mineralisation	RO & UV	Contaminant specific: RO, electro- coagulation, UV, electro chlorination, ultrafiltration, ion exchange	Six stage process with sand, carbon and micron filter, RO, UV and residual chlorine, Nano Filtration, Nano + R.O.	Six-stage filtration, RO,UV, Ion removal	Arsenic removal filters	Contaminant specific; RO (60%) , adsorption, media filtration, arsenic/fluoride removal	RO and patented UV technology		Ultra & Nano filtration systems, RO and Membrane bio reactors.	Ultra & Nano filtration systems, RO and UV.	9 stage patented technology	Six stage process with RO, ultra & UV filter; technology agnostic	Patented Hybrid Ion Exchange_ reverse Osmosis	
Average CAPEX, INR (US\$)	395,000 (\$4,750)	500,000-800,000 (7,150-14,350)	500,000- 1,000,000 (\$7,150-14,285)	600,000- 1200,000 (\$7,300-14,600)	700,000-1,000,000 (8,400- 12,000) [without solar] ~2,000,000 (24,000) [with solar]	360,000- 720,000 (4.335-8,674)	150,000- 180,000 (1,800-2,168)	900,000 (12,860)	1,200,000- 1,800,000 (14,460-21,690)			~5,00,000 [4,00,000 + 99,000] (\$6,024)				INR 1000000 (\$12300)
Average nonthly DPEX, INR US\$)	7,000-12,000 (84-145)		10,000 (145)	12000-15000 (145- 170)	12,000-15,000 (145-170)	Not disclosed	16,500-18,500 (236-265)	7,000-9,000 (100-129)	Not disclosed							INR 24000 (\$295)
Price of vater per liter, INR US\$)	0.15-0.25 (0.0017- 0.0030)	< 2 (0.025)	0.25 (0.0030)	0.25 (0.0030)	0.25 (0.0030)	0.3-0.5 (0.0036-0.006)	0.02-0.04 (0.0028-0.0057)	0.25-0.4 (0.0035-0.0057)	0.3 (0.0042)	1 (0.0120)				1-5 (0.0120- 0.0602)		INR 0.5 (\$0.0061)
rice of ubscription	-		60 (0.851) per month (20L/ day limit)	-	Smart Card Flexible Top up	Smart card flexible top- up	10-25 (0.14-0.35) per month (20L/ day limit)	_	-		-	Smart ard flexible top-up				-
roduct brand name	Sujal ATW Kiosk	Megdhoot	iPure	Rite Water	iJal	Sarvajal	AMAL	Waterlife	Dr. Water		-	SMAAT	Swajal Water Hut	Janajal or WOW		Akshay Jal
Distribution pick-up/P;door-to- oor/ D2D)	P	P	P	P+D2D	P (70% users) P+D2D	P+D2D	P (60%-70% of users) + D2D	P+D2D	P+D2D	-			P	P		

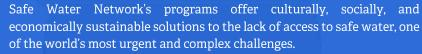
4





We envision a world with healthy, thriving communities that sustainably manage their safe water. Founded in 2006 by the late actor and philanthropist Paul Newman and a group of civic leaders in New York, Safe Water Network catalyzes to ensure that millions of people in underserved communities around the world have access to safe water by leveraging a three-pronged approach:

- 1. **Field Implementation:** We collaborate with communities to develop sustainable solutions to improve and expand access to safe water.
- 2. **Technical Assistance:** We strengthen and build capacity with implementers and other stakeholders to improve performance and facilitate replicating sustainable, safe water solutions.
- Sector Engagement: We drive global collaboration and advocacy across the worldwide water ecosystem to reduce sector fragmentation and enable the scale-up of decentralized, marketbased water supply.



Safe Water Network operates in India and Ghana, providing direct access to 1.7 million people and indirectly impacting more than 25 million people.

For more information on Safe Water Network, please visit www.safewaternetwork.org



AUTHORS

Poonam Sewak, Vice President - Programs & Partnerships Pooja Singh, Head of Monitoring & Evaluation Reena Kumari, Research Manager



GHANA

4 Odol Beyeden Street East Legon Accra, Ghana Phone: +233 302-544-255 Email: ghana@safewaternetwork.org

INDIA

The Centrum, TB-3, 3rd Floor, 369-370 Main Mehrauli-Gurgaon Road, Sultanpur New Delhi, India 110030 Phone: +91 11 26 80 0884 Email: india@safewaternetwork.org

USA

122 East 42nd Street
Suite 2600
New York, NY 10168
United States
Phone: +1 212-355-7233
Email: info@safewaternetwork.org

www.safewaternetwork.org www.swealliance.org June 2023